Big Data Meets DNA

How Biological Data Science is improving our health, foods, and energy needs

Michael Schatz

June 18, 2014
CSHL Public Lecture Series



DNA: The secret of life



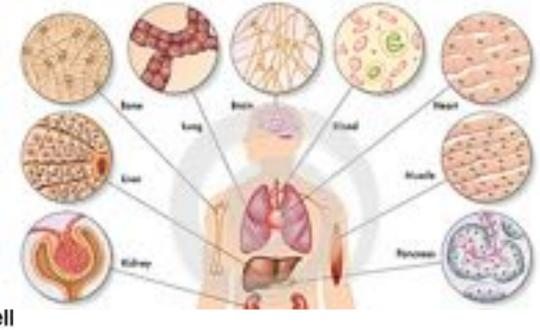
Your DNA, along with your environment and experiences, shapes who you are

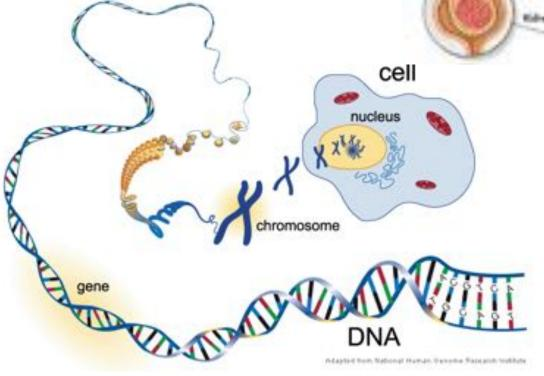
- Height
- Hair, eye, skin color
- Broad/narrow, small/large features
- Susceptibility to disease
- Response to drug treatments
- Longevity and cognition

Physical traits tend to be strongly genetic, social characteristics tend to be strongly environmental, and everything else is a combination

Cells & DNA


Each cell of your body contains an exact copy of your 3 billion base pair genome.





Your specific nucleotide sequence encodes the genetic program for your cells and ultimately your traits

The Origins of DNA Sequencing

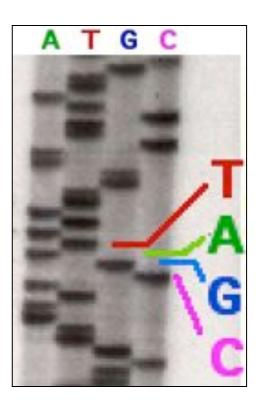


Sanger et al. (1977) Nature

Ist Complete Organism

Bacteriophage $\phi \times 174$; 5375 bp

Awarded Nobel Prize in 1980



Radioactive Chain Termination 5000bp / week / person

http://en.wikipedia.org/wiki/File:Sequencing.jpg http://www.answers.com/topic/automated-sequencer

Milestones in DNA Sequencing




(TIGR/Celera, 1995-2001)

Genomics across the tree of life













Unsolved Questions in Biology

What is your genome sequence?

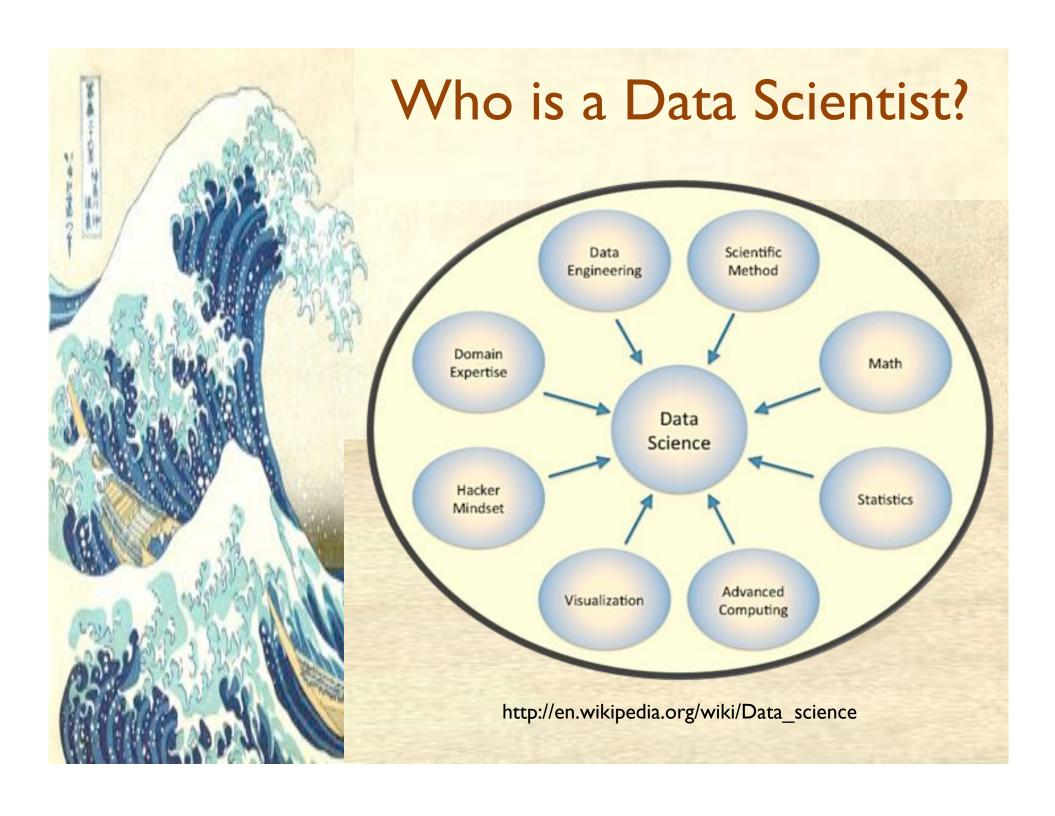
The instruments provide the data, but none of the answers to any of these

questions.

What software and systems will?

And who will create them?

Plus hundreds and hundreds more



CSHL Quantitative Biology



Mickey Atwal
Population Genetics
Cancer, Fertility



Molly Hammel
Gene regulatory
Networks, RNA Biology



Ivan Iossifov Human Genetics Molecular Networks



Justin Kinney
Biophysics
Machine learning



Alexei Koulakov Neurobiology Cortical design, Memory



Alex Krasnitz
Genomics of Cancer
Machine Learning



Dan Levy Human Genetics Phylogenetics, CNVs



Partha Mitra
Neuroscience
Neural Imaging & Disease



Adam Siepel
Evolution
Functional Annotation



Michael Wigler
Genetic Disorders
Cancer, Autism

Quantitative Biology Technologies

Results
Domain
Knowledge

Machine Learning classification, modeling, visualization & data Integration

Scalable Algorithms
Streaming, Sampling, Indexing, Parallel

Compute Systems
CPU, GPU, Distributed, Clouds, Workflows

IO Systems
Hardrives, Networking, Databases, Compression, LIMS

Sensors & Metadata
Sequencers, Microscopy, Imaging, Mass spec, Metadata & Ontologies



Quantitative Biology Technologies

Results
Domain
Knowledge

Machine Learning classification, modeling, visualization & data Integration

Scalable Algorithms
Streaming, Sampling, Indexing, Parallel

Compute Systems
CPU, GPU, Distributed, Clouds, Workflows

IO Systems
Hardrives, Networking, Databases, Compression, LIMS

Sensors & Metadata
Sequencers, Microscopy, Imaging, Mass spec, Metadata & Ontologies



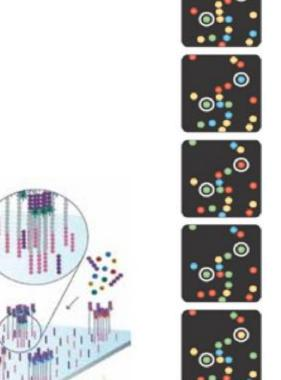
Massively Parallel Sequencing



Adapter DNA fragment of primers

Attached Free terminus terminus

2. Amplify

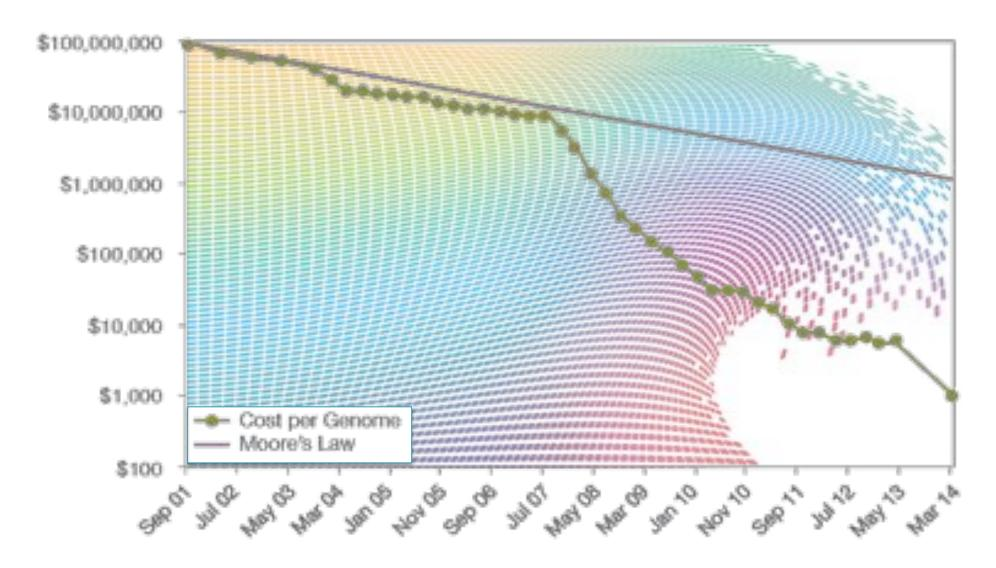


Illumina HiSeq 2000 Sequencing by Synthesis

>60Gbp / day

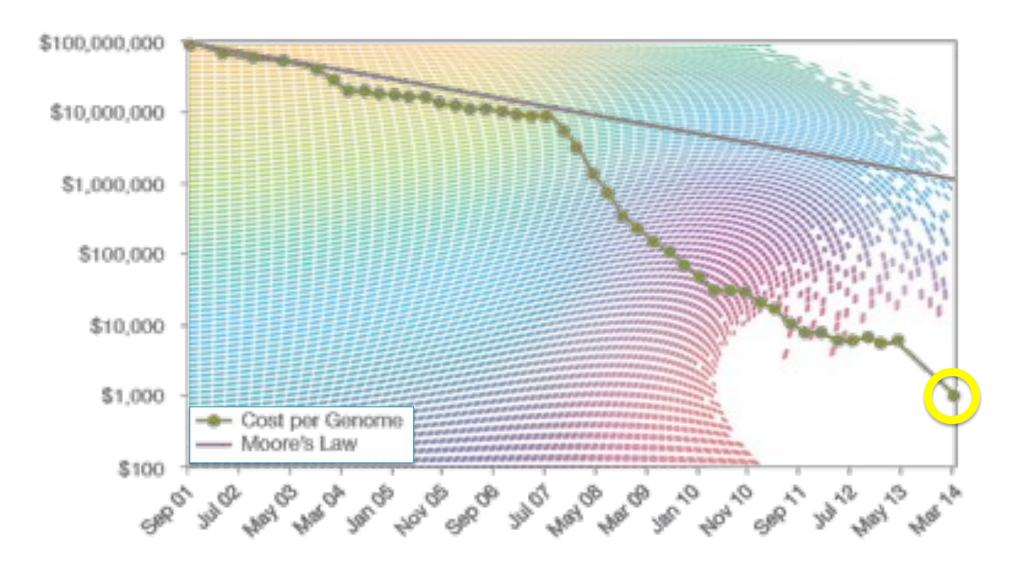
3. Image

Cost per Genome



http://www.genome.gov/sequencingcosts/

Cost per Genome



http://www.genome.gov/sequencingcosts/

HiSeq X Ten






















320 genomes per week / 18,000 genomes per year \$1000 per genome / ~\$10 M per instrument

Sequencing Centers



Next Generation Genomics: World Map of High-throughput Sequencers http://omicsmaps.com

How much is a petabyte?

Unit	Size
Byte	
Kilobyte	1,000
Megabyte	1,000,000
Gigabyte	1,000,000,000
Terabyte	1,000,000,000,000
Petabyte	1,000,000,000,000

^{*}Technically a kilobyte is 2^{10} and a petabyte is 2^{50}

How much is a petabyte?



100 GB / Genome 4.7GB / DVD ~20 DVDs / Genome

X

10,000 Genomes

=

1PB Data 200,000 DVDs



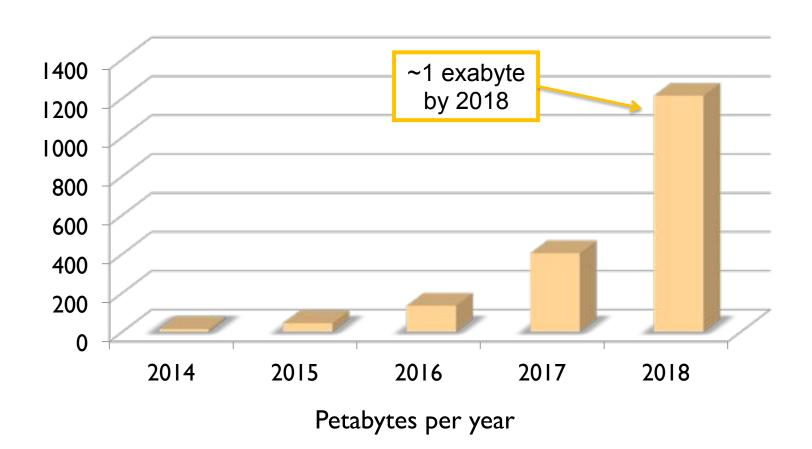
787 feet of DVDs ~1/6 of a mile tall



500 2 TB drives \$500k

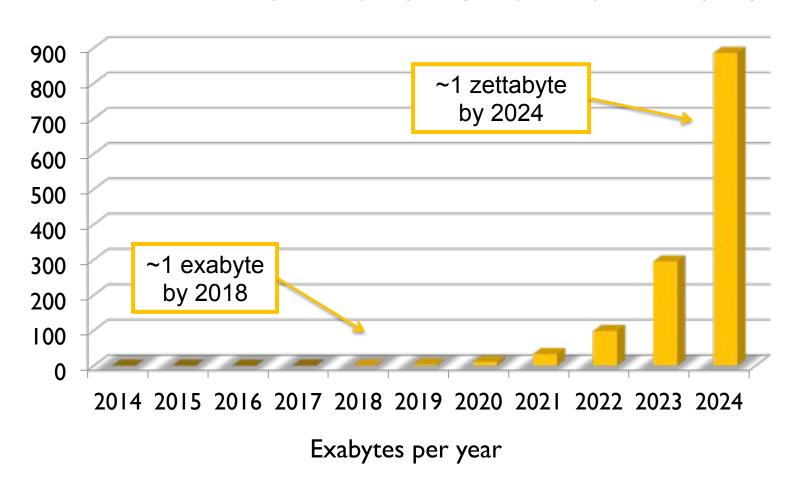
DNA Data Tsunami

Current world-wide sequencing capacity is growing at $\sim 3x$ per year!



DNA Data Tsunami

Current world-wide sequencing capacity is growing at $\sim 3x$ per year!



How much is a zettabyte?

Unit	Size
Byte	
Kilobyte	1,000
Megabyte	1,000,000
Gigabyte	1,000,000,000
Terabyte	1,000,000,000
Petabyte	1,000,000,000,000
Exabyte	1,000,000,000,000,000
Zettabyte	1,000,000,000,000,000,000

How much is a zettabyte?

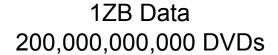


100 GB / Genome 4.7GB / DVD ~20 DVDs / Genome

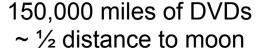
X

10,000,000,000 Genomes

=











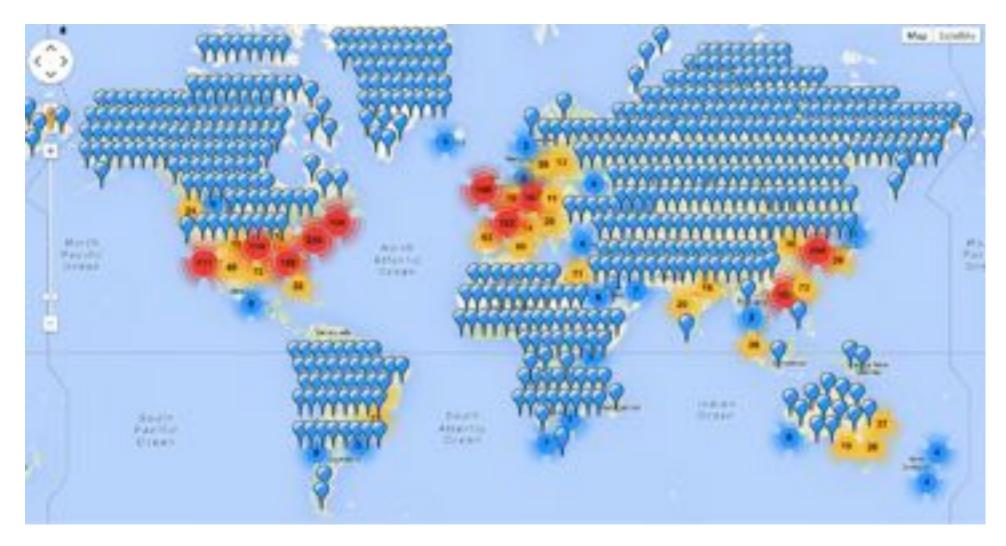
Both currently ~100Pb And growing exponentially

Sequencing Centers 2014



Next Generation Genomics: World Map of High-throughput Sequencers http://omicsmaps.com

Sequencing Centers 2024



Next Generation Genomics: World Map of High-throughput Sequencers http://omicsmaps.com

Biological Sensor Network



Oxford Nanopore




DC Metro via the LA Times

The rise of a digital immune system
Schatz, MC, Phillippy, AM (2012) GigaScience 1:4

Biological Sensor Network



@JasonWilliamsNY



Aspyn @ CSH High School

The rise of a digital immune system
Schatz, MC, Phillippy, AM (2012) GigaScience 1:4

Data Production & Collection

Expect massive growth to sequencing and other biological sensor data over the next 10 years

- Exascale biology is certain, zettascale on the horizon
- Compression helps, but need to aggressively throw out data
- Requires careful consideration of the "preciousness" of the sample

Major data producers concentrated in hospitals, universities, agricultural companies, research institutes

- Major efforts in human health and disease, agriculture, bioenergy
- Genomic information coupled with medical records and other medical data

But also widely distributed mobile sensors

- Schools, offices, sports arenas, transportations centers, farms & food distribution centers
- Monitoring and surveillance, as ubiquitous as weather stations
- The rise of a digital immune system?



Quantitative Biology Technologies

Results
Domain
Knowledge

Machine Learning classification, modeling, visualization & data Integration

Scalable Algorithms
Streaming, Sampling, Indexing, Parallel

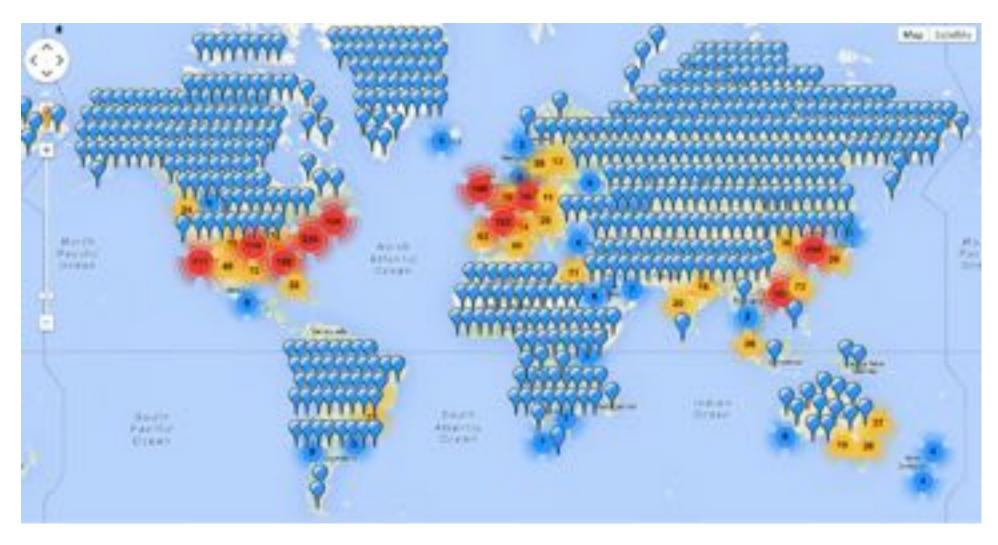
Compute Systems
CPU, GPU, Distributed, Clouds, Workflows

IO Systems
Hardrives, Networking, Databases, Compression, LIMS

Sensors & Metadata
Sequencers, Microscopy, Imaging, Mass spec, Metadata & Ontologies



Sequencing Centers 2024



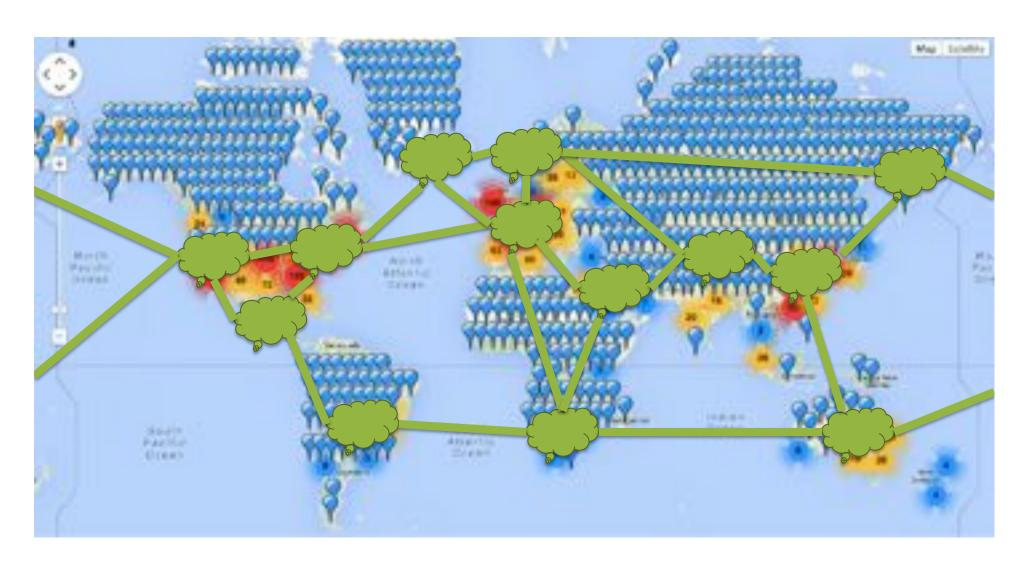
Informatics Centers 2024



The DNA Data Deluge

Schatz, MC and Langmead, B (2013) IEEE Spectrum. July, 2013

Informatics Centers 2014



The DNA Data Deluge

Schatz, MC and Langmead, B (2013) IEEE Spectrum. July, 2013

DOE Systems Biology Knowledgebase

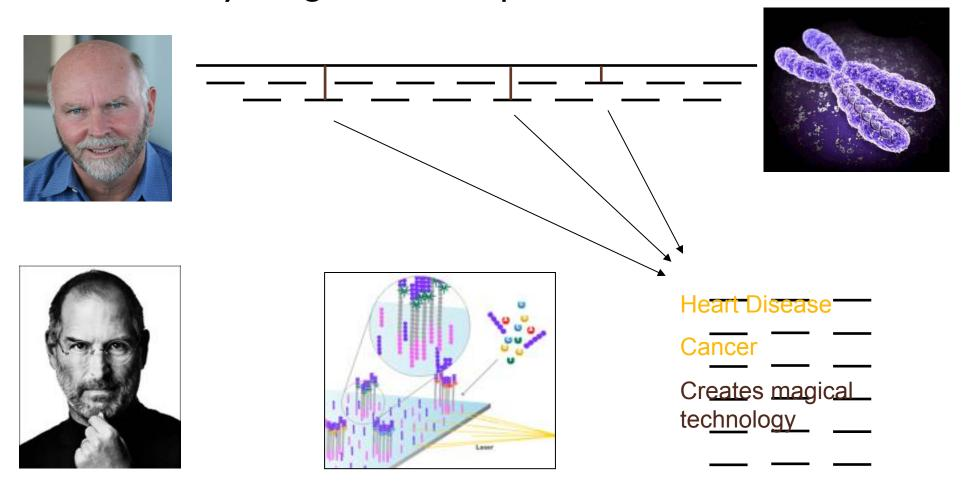




http://kbase.us: Predictive Biology in Microbes, Plants, and Meta-communities

Personal Genomics

How does your genome compare to the reference?





Crossbow

http://bowtie-bio.sourceforge.net/crossbow

- Align billions of reads and find SNPs
 - Reuse software components: Hadoop
 Streaming
 - Mapping with Bowtie, SNP calling with SOAPsnp
- 4 hour end-to-end runtime including upload
 - Costs \$85; Todays costs <\$10</p>
 - Very compelling example of cloud computing in genomics
 - Commercial vendors probably have better security than your institution
 - Need more applications!







Searching for SNPs with Cloud Computing.

Langmead B, Schatz MC, Lin J, Pop M, Salzberg SL (2009) Genome Biology. 10:R134

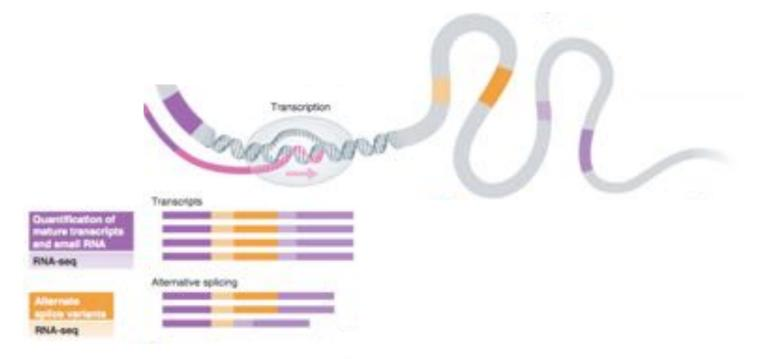
Cells & DNA

Each cell of your body contains an exact copy of your 3 billion base pair genome.





Your specific nucleotide sequence encodes the genetic program for your cells and ultimately your traits



Soon et al., Molecular Systems Biology, 2013

Compute & Algorithmic Challenges

Expect to see many dozens of major informatics centers that consolidate regional / topical information

- Clouds for Cancer, Autism, Heart Disease, etc.
- Plus many smaller warehouses down to individuals
- Move the code to the data

Parallel hardware and algorithms are required

- Expect to see > 1000 cores in a single computer
- Compute & IO needs to be considered together
- Rewriting efficient parallel software is complex and expensive

Applications will shift from individuals to populations

- Read mapping & assembly fade out
- Population analysis and time series analysis fade in
- Need for network analysis, probabilistic techniques



Quantitative Biology Technologies

Results
Domain
Knowledge

Machine Learning classification, modeling, visualization & data Integration

Scalable Algorithms
Streaming, Sampling, Indexing, Parallel

Compute Systems
CPU, GPU, Distributed, Clouds, Workflows

IO Systems
Hardrives, Networking, Databases, Compression, LIMS

Sensors & Metadata
Sequencers, Microscopy, Imaging, Mass spec, Metadata & Ontologies



Genetic Basis of Autism Spectrum Disorders



Complex disorders of brain development

- Characterized by difficulties in social interaction, verbal and nonverbal communication and repetitive behaviors.
- Have their roots in very early brain development, and the most obvious signs of autism and symptoms of autism tend to emerge between 2 and 3 years of age.

U.S. CDC identify around 1 in 68 American children as on the autism spectrum

- Ten-fold increase in prevalence in 40 years, only partly explained by improved diagnosis and awareness.
- Studies also show that autism is four to five times more common among boys than girls.
- Specific causes remain elusive

What is Autism?

http://www.autismspeaks.org/what-autism

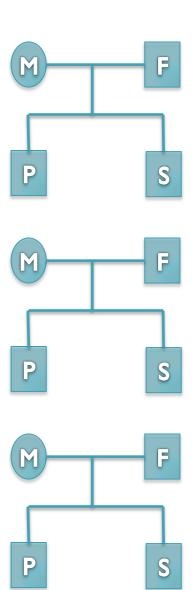
Searching for the genetic risk factors

Search Strategy

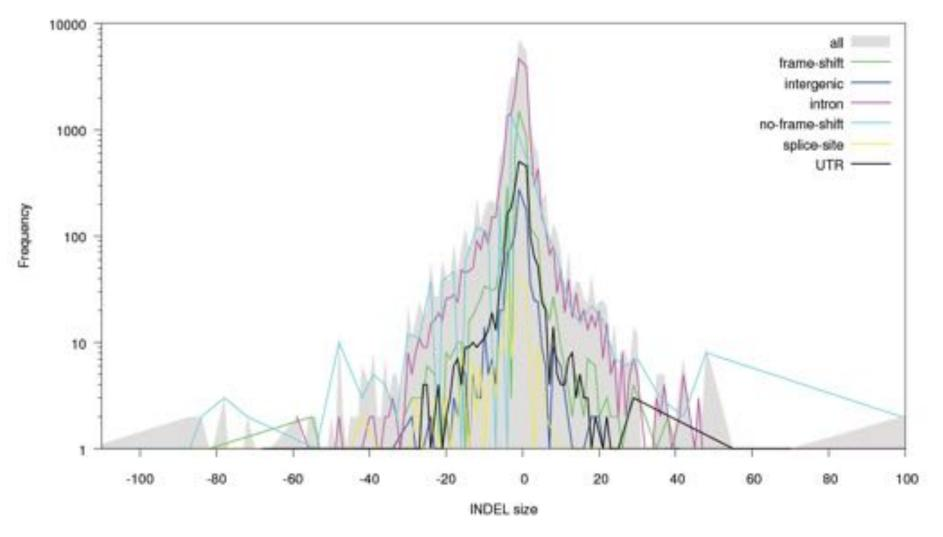
- Thousands of families identified from a dozen hospitals around the United States
- Large scale genome sequencing of "simplex" families: mother, father, affected child, unaffected sibling
- Unaffected siblings provide a natural control for environmental factors

Are there any genetic variants present in affected children, that are not in their parents or unaffected siblings?





Population Analysis of the SSC

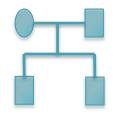


Constructed database of > I M transmitted and de novo genetic mutations

De novo mutation discovery and validation

De novo mutations:

Sequences not inherited from your parents.



```
Reference: ...TCAAATCCTTTTAATAAAGAAGAGCTGACA...
Father(1): ...TCAAATCCTTTTAATAAAGAAGAGCTGACA...
Father(2): ...TCAAATCCTTTTAATAAAGAAGAGCTGACA...
Mother(1): ...TCAAATCCTTTTAATAAAGAAGAGCTGACA...
Mother(2): ...TCAAATCCTTTTAATAAAGAAGAGCTGACA...
Sibling(1): ...TCAAATCCTTTTAATAAAGAAGAGCTGACA...
Sibling(2): ...TCAAATCCTTTTAATAAAGAAGAGCTGACA...
Proband(1): ...TCAAATCCTTTTAATAAAGAAGAGCTGACA...
Proband(2): ...TCAAATCCTTTTAAT****AAGAGCTGACA...
```

4bp heterozygous deletion at chr15:93524061 CHD2

De novo Genetics of Autism

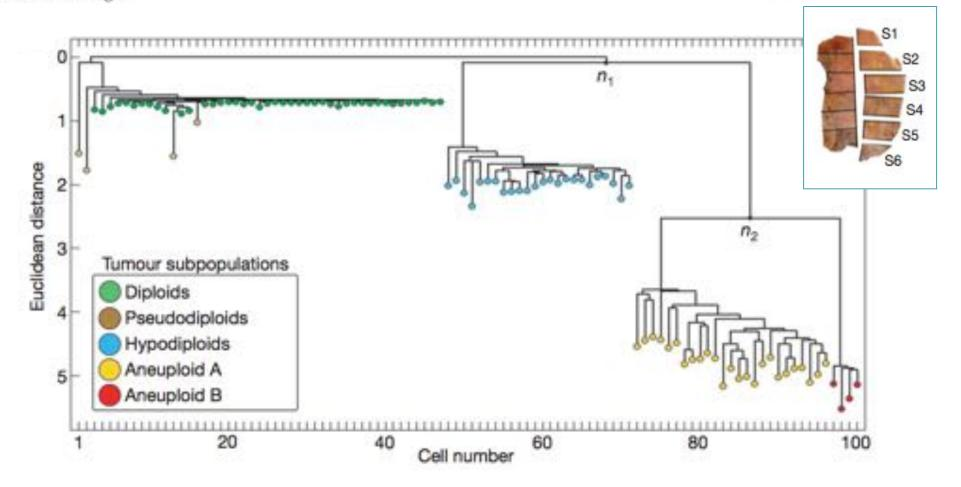
- In 593 family quads so far, we see significant enrichment in de novo likely gene killers in the autistic kids
 - Overall rate basically 1:1
 - 2:1 enrichment in nonsense mutations
 - 2:1 enrichment in frameshift indels
 - 4:1 enrichment in splice-site mutations
 - Most de novo originate in the paternal line in an age-dependent manner (56:18 of the mutations that we could determine)
- Observe strong overlap with the 842 genes known to be associated with fragile X protein FMPR
 - Related to neuron development and synaptic plasticity
 - Also strong overlap with chromatin remodelers

Accurate detection of de novo and transmitted INDELs within exome-capture data using micro-assembly Narzisi, G, O'Rawe, J, Iossifov, I, Lee, Y, Wang, Z, Wu, Y, Lyon, G, Wigler, M, Schatz, MC (2014) *In press*.



Tumour evolution inferred by single-cell sequencing

Nicholas Navin^{1,2}, Jude Kendall¹, Jennifer Troge¹, Peter Andrews¹, Linda Rodgers¹, Jeanne McIndoo¹, Kerry Cook¹, Asya Stepansky¹, Dan Levy¹, Diane Esposito¹, Lakshmi Muthuswamy³, Alex Krasnitz¹, W. Richard McCombie¹, James Hicks¹ & Michael Wigler¹



What makes us human?

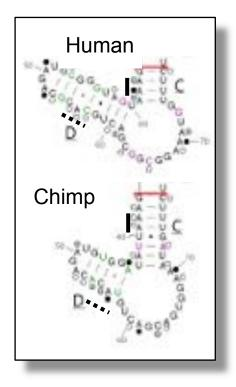
"Human Accelerated Regions"





Systematic scan of recent human evolution identified the gene *HAR1F* as the most dramatic "human accelerated region".

Follow up analysis found it was specifically expressed in Cajal-Retzius neurons in the human brain from 6 to 19 gestational weeks.



(Pollard et al., Nature, 2006)

SEE COMMINENTS

Genetic Privacy

Identifying Personal Genomes by Surname Inference

Melissa Gymrek, 1,2,3,4 Amy L. McGuire, 5 David Golan 6 From Holondo 7,8,9 Vanis Edich 3+

By combining other pieces of demographic information, such as date and place of birth, they fully exposed the identity of their biological fathers. Lunshof et al. (10) were the first to speculate that this technique could expose the full identity of participants in sequencing projects. Gitschier (11)

Sharing sequencing data sets without identil Here, we report that surnames can be recove repeats on the Y chromosome (Y-STRs) and We show that a combination of a surname v can be used to triangulate the identity of the relies on free, publicly accessible Internet res identification for U.S. males. We further demo with high probability the identities of multiple

urnames are paternally inherited in m human societies, resulting in their of segregation with Y-chromosome haploty (1–5). Based on this observation, multiple gen genealogy companies offer services to reunite of tent patrilineal relatives by genotyping a few doz

*Whitehead Institute for Biomedical Research, 9 Cambri Center, Cambridge, MA 02142, USA. *Hanard-Massachus Institute of Technology (MIT) Division of Health Sciences-Technology, MT, Cambridge, MA 02139, USA. *Program in N ical and Population Genetics, Broad Institute of MIT and Han Cambridge, MA 02142, USA. *Department of Molecular ology and Diabetes Unit, Massachusetts General Hosp Boston, MA 02114, USA. *Center for Medical Ethics and He Policy, Baylor College of Medicine, Houston, TX 77030, U*Department of Statistics and Operations Research, Tel. University, Tel Aviv 69978, Israel. *Department of Iocular Microbiology and Biotechnology, Tel-Aviv University, Aviv 69978, Israel. *The International Computer Science Is tate, Berkeley, CA 94704, USA.

"To whom correspondence should be addressed. E-m yaniv@wl.mit.edu

www.s

Predicting Social Security numbers from public data

Alessandro Acquisti¹ and Ralph Gross

Carnegie Mellon University, Pittsburgh, PA 15213

Communicated by Stephen E. Fienberg, Carnegie Mellon University, Pittsburgh, PA, May 5, 2009 (received for review January 18, 2009)

Information about an individual's place and date of birth can be exploited to predict his or her Social Security number (SSN). Using only publicly available information, we observed a correlation between individuals' SSNs and their birth data and found that for younger cohorts the correlation allows statistical inference of private SSNs. The inferences are made possible by the public availability of the Social Security Administration's Death Master File and the widespread accessibility of personal information from multiple sources, such as data brokers or profiles on social networking sites. Our results highlight the unexpected privacy consequences of the complex interactions among multiple data sources in modern information economies and quantify privacy

number (SN). The SSA openly provides information about the process through which ANs, GNs, and SNs are issued (1). ANs are currently assigned based on the zipcode of the mailing address provided in the SSN application form [RM00201.030] (1). Low-population states and certain U.S. possessions are allocated 1 AN each, whereas other states are allocated sets of ANs (for instance, an individual applying from a zipcode within New York state may be assigned any of 85 possible first 3 SSN digits). Within each SSA area, GNs are assigned in a precise but nonconsecutive order between 01 and 99 [RM00201.030] (1). Both the sets of ANs assigned to different states and the sequence of GNs are publicly available (see www.socialsecurity.gov/employer)

extrapolating to the U.S. living population, this would imply the potential identification of millions of SSNs for individuals whose birth data were available. Such findings highlight the hidden privacy costs of widespread information dissemination and the complex interactions among multiple data sources in modern information economies (11), underscoring the role of public records as breeder documents (12) of more sensitive data.

have already left the barn: We demonstrate that it is possible to and day of application. Empirical observation of SSA's policies—

Learning and Translation

Tremendous power from data aggregation

- Observe the dynamics of biological systems
- Breakthroughs in medicine and biology of profound significance

Be mindful of the risks

- The potential for over-fitting grows with the complexity of the data, statistical significance is a statement about the sample size
- Reproducible workflows, APIs are a must
- Caution is prudent for personal data

The foundations of biology will continue to be observation, experimentation, and interpretation

- Technology will continue to push the frontier
- Feedback loop from the results of one project into experimental design for the next





How can you participate?

Students

- Learn python!
- Study math & statistics & computer science
- Visit the DNA Learning Center

Individuals

- Personal Genome Project
 Harvard Medical School
 http://www.personalgenomes.org
- 23andMe
 Genetic testing and ancestry
 http://www.23andme.com
- CSHL Public Lectures & Events http://www.cshl.edu

Acknowledgements

Schatz Lab

Giuseppe Narzisi

Shoshana Marcus

James Gurtowski

Srividya

Ramakrishnan

Hayan Lee

Rob Aboukhalil

Mitch Bekritsky

Charles Underwood

Tyler Gavin

Maria Nattestad

Alejandro Wences

Greg Vurture

Eric Biggers

Aspyn Palatnick

CSHL

Hannon Lab

Gingeras Lab

Jackson Lab

Iossifov Lab

Levy Lab

Lippman Lab

Lyon Lab

Martienssen Lab

McCombie Lab

Tuveson Lab

Ware Lab

Wigler Lab

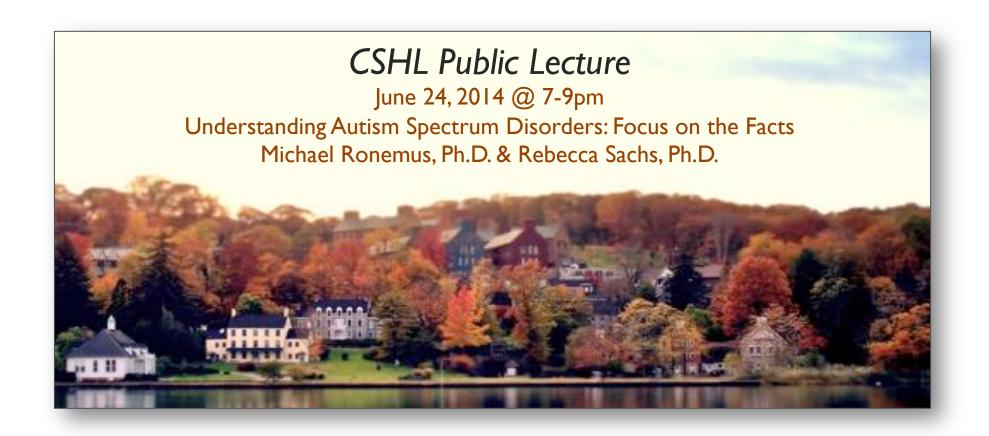
IT Department

SFARI SIMONS FOUNDATION AUTISM RESEARCH INITIATIVE









Thank you!

http://schatzlab.cshl.edu @mike_schatz